# **Town Report**



#### **Market Stock**



FREEHOLDS IN ESTATE

1071(4.18%)

SECTIONAL TITLES IN ESTATES

175(0.68%)

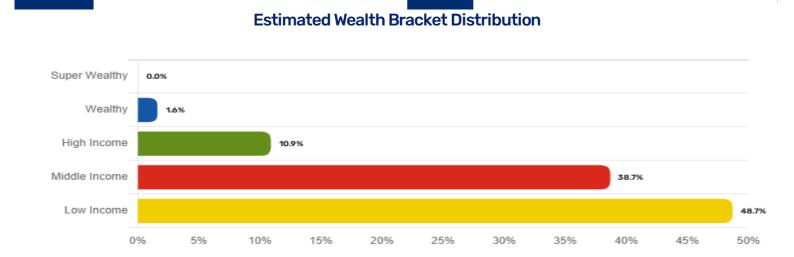
FREEHOLDS

21631(84.32%)

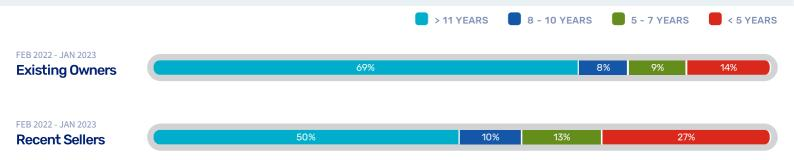
OMICALLY ACTIVE INDIVIDUALS

SECTIONAL TITLES 2775(10.82%)

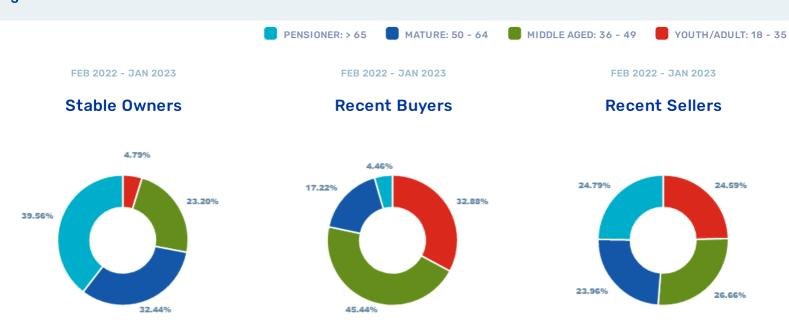
### **Town Demographics**



# Period of Ownership

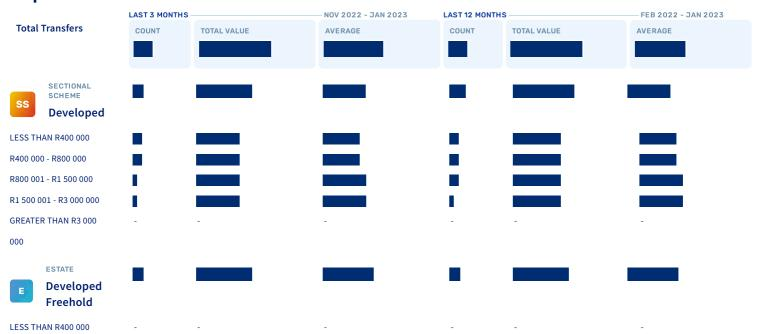


## Age of Owners



## **Property Transfer Information**


# **Repeat Sales**




R400 000 - R800 000						
R800 001 - R1 500 000	i					
R1 500 001 - R3 000 000	i					
GREATER THAN R3 000	i			Ī		
000	_			_		
Developed Sectional Scheme	•			•		
LESS THAN R400 000	-	-	-			
R400 000 - R800 000						
R800 001 - R1 500 000	-	-	-	-	-	-
R1 500 001 - R3 000 000	-	-	-	-	-	-
GREATER THAN R3 000	-	-	-	-	-	-
000						
E Land Only Freehold	•					
LESS THAN R400 000	1					
R400 000 - R800 000						
D000 001 D1 F00 000						
R800 001 - R1 500 000	-	-	-	-	-	-
R800 001 - R1 500 000 R1 500 001 - R3 000 000	-	-	-	1		-
	-	-	-	•		
R1 500 001 - R3 000 000	-	-	- -	1		
R1 500 001 - R3 000 000 GREATER THAN R3 000		-	- -	•		-
R1 500 001 - R3 000 000  GREATER THAN R3 000  000  FREEHOLD PROPERTY			- -	•		
R1 500 001 - R3 000 000  GREATER THAN R3 000  000  FREEHOLD PROPERTY  Developed				•		
R1 500 001 - R3 000 000  GREATER THAN R3 000  000  FREEHOLD PROPERTY Developed  LESS THAN R400 000						
R1 500 001 - R3 000 000  GREATER THAN R3 000  000  FREEHOLD PROPERTY Developed  LESS THAN R400 000  R400 000 - R800 000						
R1 500 001 - R3 000 000  GREATER THAN R3 000  000  FREEHOLD PROPERTY Developed  LESS THAN R400 000  R400 000 - R800 000  R800 001 - R1 500 000						
R1 500 001 - R3 000 000  GREATER THAN R3 000  000  FREEHOLD PROPERTY Developed  LESS THAN R400 000  R400 000 - R800 000  R800 001 - R1 500 000  R1 500 001 - R3 000 000						
R1 500 001 - R3 000 000  GREATER THAN R3 000  000  FREEHOLD PROPERTY  Developed  LESS THAN R400 000  R400 000 - R800 000  R800 001 - R1 500 000  R1 500 001 - R3 000 000  GREATER THAN R3 000						
R1 500 001 - R3 000 000  GREATER THAN R3 000  000  FREEHOLD PROPERTY  Developed  LESS THAN R400 000  R400 000 - R800 000  R800 001 - R1 500 000  GREATER THAN R3 000  000  FREEHOLD PROPERTY						
R1 500 001 - R3 000 000  GREATER THAN R3 000  000  FREEHOLD PROPERTY  Developed  LESS THAN R400 000  R400 000 - R800 000  R800 001 - R1 500 000  GREATER THAN R3 000  000  FREEHOLD PROPERTY  Land Only						
R1 500 001 - R3 000 000  GREATER THAN R3 000  000  FREEHOLD PROPERTY  Developed  LESS THAN R400 000  R400 000 - R800 000  R800 001 - R1 500 000  GREATER THAN R3 000  000  FREEHOLD PROPERTY  Land Only  LESS THAN R400 000						
R1 500 001 - R3 000 000  GREATER THAN R3 000  000  FREEHOLD PROPERTY  Developed  LESS THAN R400 000  R400 000 - R800 000  R1 500 001 - R1 500 000  GREATER THAN R3 000  000  FREEHOLD PROPERTY  Land Only  LESS THAN R400 000  R400 000 - R800 000						
R1 500 001 - R3 000 000  GREATER THAN R3 000  000  FREEHOLD PROPERTY  Developed  LESS THAN R400 000  R400 000 - R800 000  R800 001 - R1 500 000  GREATER THAN R3 000  000  FREEHOLD PROPERTY  Land Only  LESS THAN R400 000  R400 000 - R800 000  R400 000 - R800 000  R800 001 - R1 500 000						



### **First Time Registrations** LAST 3 MONTHS NOV 2022 - JAN 2023 LAST 12 MONTHS FEB 2022 - JAN 2023 **Total Transfers** COUNT TOTAL VALUE AVERAGE COUNT TOTAL VALUE AVERAGE SECTIONAL SCHEME Developed ESTATE Developed Freehold LESS THAN R400 000 R400 000 - R800 000 R800 001 - R1 500 000 R1 500 001 - R3 000 000 GREATER THAN R3 000 000 ESTATE Developed Sectional Scheme ESTATE **Land Only** Freehold LESS THAN R400 000 R400 000 - R800 000 R800 001 - R1 500 000 R1 500 001 - R3 000 000 **GREATER THAN R3 000** 000



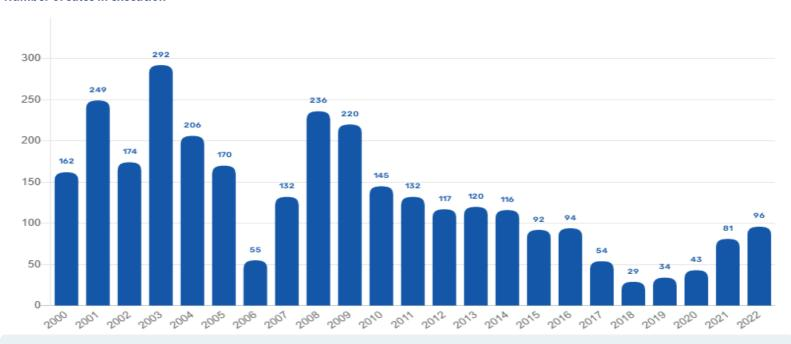




Important: The data used in Lightstone's aggregated reports (Town, Suburb, Sectional Scheme and Estate reports) and market analysis tools reflect the trends in developed residential homes. Non-arm's length, non-residential sales, potential vacant land sales, sectional title garage sales and extreme outliers have been removed in order to provide the most accurate indication of true developed home sales. Should you require the full list of transfers in an area with no exclusions, please refer to the Transfer Report.

#### **Sales In Execution**

#### **Number of sales in execution**



#### **Town Ranking**

# NEAREST TOWN RANKING

RANK	TOWN	MUNICIPALITY	PROVINCE	MEDIAN VALUATION
226		Emfuleni	Gauteng	
177		Midvaal	Gauteng	
547		Emfuleni	Gauteng	
595		Emfuleni	Gauteng	
200		Midvaal	Gauteng	
514		Emfuleni	Gauteng	
480		Midvaal	Gauteng	
659		City of Johannesburg	Gauteng	
342		Metsimaholo	Free State	
370		City of Johannesburg	Gauteng	
581		Metsimaholo	Free State	

# National Ranking

NUMBER OF TOWNS 850

RANK	TOWN	MUNICIPALITY	PROVINCE	MEDIAN VALUATION
221		Stellenbosch	Western Cape	
222		Moqhaka	Free State	
223		Umzimvubu	Eastern Cape	



RANK	TOWN	MUNICIPALITY	PROVINCE	MEDIAN VALUATION
224		eThekwini	KwaZulu-Natal	
225		Ekurhuleni	Gauteng	
226		Emfuleni	Gauteng	
227		Rustenburg	North West	
228		Sol Plaatjie	Northern Cape	
229		Merafong City	Gauteng	
230		Mafube	Free State	
231		Richtersveld	Northern Cape	

# Town Sectional National Ranking

NUMBER OF TOWNS 347

RANK	TOWN	MUNICIPALITY	PROVINCE	MEDIAN VALUATION
228		Bela-Bela	Limpopo	
229		Ray Nkonyeni	KwaZulu-Natal	
230		Saldanha Bay	Western Cape	
231		Dr Pixley Ka Isaka Seme	Mpumalanga	
232		Cederberg	Western Cape	
233		Emfuleni	Gauteng	
234		Madibeng	North West	
235		Moqhaka	Free State	
236		Alfred Duma	KwaZulu-Natal	
237		Modimolle/Mookgophong	Limpopo	
238		Merafong City	Gauteng	

# **Lending By Institution**

# Total (R'000 000)





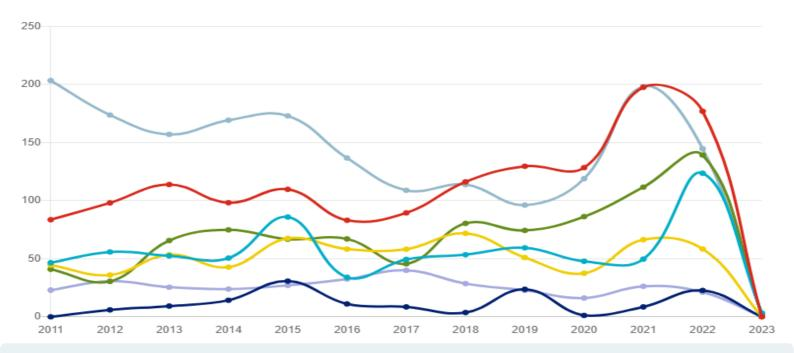












## **Suburbs**

A Annaton AH

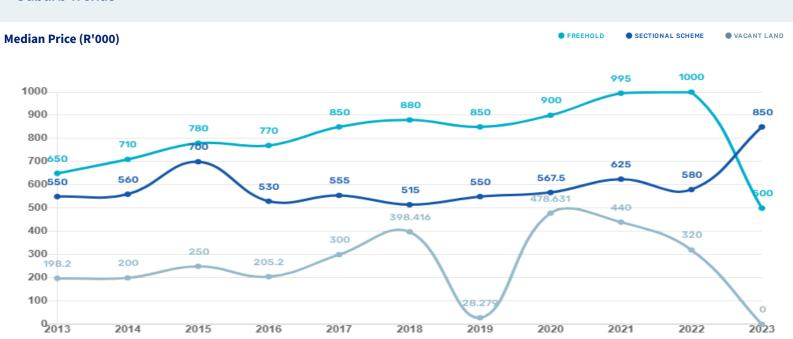
Arcon Park



B Bedworth Park	Bedworth Park Ext 1	Boiketlong	
D Dadaville	Dickinsonville	Dreamland AH	Duncanville
E Ebenhaezer AH			
F Falcon Ridge			
H Harmoniesrus AH	Helenas Rust AH	Homer	Houtkop AH
L Leeuhof	Leeuwkuil	Leeuwkuil Exts	Lenteland AH
P Peacehaven Powerville	Peacehaven Ext 2 Powerville Park	Phomolong	Power Park Exts
R Redan Roshnee	Riverspray Lifestyle Estate Rust Ter Vaal	Roods Gardens AH	Roshasia
S Sharpeville Steelpark	Sonlandpark Steelview AH	Sonlandpark Exts	Springcol
T Three Rivers	Three Rivers East		
U Unitas Park	Unitas Park AH		
V Vaalkop AH Vereeniging Industrial Viljoensdrif W	Vandermerweskroon AH Vereeniging Outlying	Vereeniging Central Vereeniging Outlying	Vereeniging Ext 1 Vereeniging Outlying
VV			ļ



Waldrift







● FREEHOLD

SECTIONAL SCHEME

VACANT LAND

Important: The data used in Lightstone's aggregated reports (Town, Suburb, Sectional Scheme and Estate reports) and market analysis tools reflect the trends in developed residential homes. Non-arm's length, non-residential sales, potential vacant land sales, sectional title garage sales and extreme outliers have been removed in order to provide the most accurate indication of true developed home sales. Should you require the full list of transfers in an area with no exclusions, please refer to the Transfer Report

# Disclaimer

Please note that Lightstone obtains data from a broad range of 3rd party sources and-despite the application of proprietary data cleaning processes-cannot guarantee the accuracy of the information provided in this report. It is expressly recorded that information provided in this report is not intended to constitute legal, financial, accounting, tax, investment, consulting or other professional advice. This report does not contain any confidential information relating to the property owner or any owners residing in the suburb. All Owner details, bond, home loan and property registration information in the reports is from the Deeds office where information on all property registrations, property transfers as well as all registered bonds/ home loans are kept. This is public domain information and accessible by any person.

This report was purchased by who is the Responsible Party under POPIA for the use of any personal information herein. Here's



